ofa bamberg

To make it easy and straightforward for you to reorder your next prescription, on the left you will find your personal hosiery pass containing all of the information you will need. Simply peel off, stick the two sides together and keep in a safe place.

Ofa Bamberg

## Machine washing instructions:



## Please wash inside out and do not use fabric softener!

40 Wash on a delicate or gentle cycle

Do not bleach  $\odot$ Dry gently and carefully

Do not iron  $\nearrow$ 

 $\boxtimes$ No chemical dry cleaning

### Washing

- recommendation: wash before wearing for the first
- wash daily by hand (max.40°C) or on the delicate setting in your washing machine
- wash separately and use detergent for delicate fabrics (such as "Ofa Clean special detergent"), do not use fabric softener
- rinse well, spin gently and do not wring out - leave to dry on a towel or use the cool setting in your dryer; never iron, and do not dry on a heater or in the sun

## Material composition

Made of polyamide (Polyamid), elastane (Elastan) and for some products cotton (Baumwolle). Please refer to the textile label sewn into your stocking for the precise details.

## Care

- keep dry, preferably in the original packaging, and
- protect against direct exposure to sunlight and heat. - do not allow stockings with silicone-coated grip tops to come into contact with solvents, ointments, creams or moisturising body wash, since this can permanently impair the adhesive properties
- regular footcare and proper footwear are essential - pilling is a normal occurrence in textiles and does not constitute a reason for refund
- never repair damaged stockings yourself; take it to the retailer where you made the original purchase

#### Intended use

Compression stockings are used to treat phlebological and lymphological arm and leg conditions, as well as for lipedema. Different products are used depending

#### Effective principle of medical compression stockings

Products tailored to the respective indication and controlled pressure accelerate blood reflux, improve microcirculation in the tissue and increase lymph flow.

#### ⚠ Important information

- Wear compression stockings only after speaking to
- Successful treatment requires daily wear and regular
- Medically trained professionals must provide the
- stockings and show you how to put them on properly - If you experience acute leg pain or skin reactions,
- contact a doctor immediately - Regularly shifting the adhesive tape slightly can help prevent skin irritation
- Please contact the retailer if you notice any quality issues or have a complaint

Rev. 01/04/21

9b.sto.www export@ofa.de 981-7409 129 947-186 777-7403 129 94 + JeT D-96052 Bamberg

Laubanger 20 Ofa Bamberg GmbH

pamberg

To the retailer: Hosiery data for you to archive

competent national authority (in Germany BfArM). to death, immediately to the manufacturer and the a significant deterioration in the state of health or which have occurred in connection with the product obliged to report immediately any serious incidents Due to legal requirements, patients and users are Mandatory reporting

the product in accordance with local regulations. After the end of the usage period, please dispose of Disposal

is no longer valid. sons for reuse, the manufacturer's product liability by a single patient. If it is passed on to other perby the manufacturer. The product is intended for use cation to the product that has not been carried out Improper use also includes any subsequent modifior improper use are not covered by the guarantee. ranty. Defects attributable to normal wear and tear period, the products are excluded from the warmonths with regular use and proper care. After this d to mumixem a si doine, which is a maximum of 6 limited to 3 years when properly stored. Added to The shelf life of medical compression stockings is

acute movement restrictions. the toes, sensations of discomfort and numbness, increasing pain, shortness of breath and sweating, ment with your doctor: blue or white coloration of the stockings immediately and discuss further treat-If you suffer the following symptoms, please remove

Adequate skin care is therefore recommended. skin irritation when using compression stockings. ilidy exper  $\Lambda$  Risks and side effects

No liability is accepted if these contraindica-

Chronic polyarthritis (snţilləm

- Advanced peripheral neuropathy (e.g. diabetes - Severe sensitivity disorders of the extremity - Allergies to compression stocking materials

- Weeping dermatoses Relative contraindications:

- Phlegmasia cerulea dolens - Septic phlebitis - Congestive heart failure

- Advanced peripheral arterial occlusive disease Absolute contraindications:

> - Scar treatment Condition after burns bregnancy

- Nausea, dizziness, and congestion complaints during

- Inflammatory dermatoses of the legs - Obesity with functional venous insufficiency

aldissog fon

- Medication-related edema, if change of medication long periods of standing and prol

- Occupation-related edema (occupations involving the extremity)

congestive syndrome, paresis, and partial paresis of - Venous stasis resulting from immobility (arthrogenic

evode bne emebedil II eget? -- Post-traumatic/post-operative edema

- Edema in pregnancy

- Thrombosis prophylaxis in mobile patients

- Post-thrombotic syndrome - Condition after thrombosis

- Venous thrombosis

- Venous malformations - Functional venous insufficiency

- Initial phase after treatment for varicose veins

(Iznoitasibnistrnos - Treatment of arterial and venous leg ulcers (see

including relapse prevention

- Therapy and pain reduction for venous leg ulcers, - Lipodermatosclerosis and atrophie blanche

- Eczema and pigmentation - Prevention and treatment of venous skin alterations

with chronic venous diseases — Prevention and treatment of venous edema

- Improvement of venous symptoms and quality of life sion Therapy Guideline 037/005, Version 12/18) Indications (see also AWWF Medical Compres-

# to keep you on your feet! We give our best -

100, which stipulates the use of harmless materials (I/T8E ZD-JAA) and satisfy the Oeko-Tex Standard regulations for medical compression stockings the world's most stringent quality and testing Your Ofa custom-made stockings comply with

our responsible handling of all products. independent testing organisations demonstrates and always high-quality. Regular certification by to ensure our products are carefully manufactured development. We use state-of-the-art technology you enjoy the results of many years' research and When you wear your Ofa custom-made product,

> from Ofa Bamberg Top quality

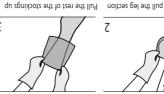
ota bamberg

Warranty

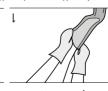
evenly without overstretching it. Finally, adjust the stockings on the

over your heel. Please avoid pulling up the stockings at the

and then over the instep. the foot section over your toes inside out as far as the foot. Slip To put the stockings on, turn it







How to put them on, closed toe

stockings on the leg until there stretching it. Finally, adjust the stockings up evenly without overagain. Then pull the rest of the refoot section of the stockings Then carefully roll back the fo-

Pull the dressing aid out over the

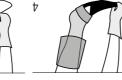
stockings. back the forefoot section of the To take out the dressing aid, pull

dressing aid. This is very easy with the Ota the heel is in the right place. Now pull the stockings on until

sing aid so that it reaches just aid. Slip your foot into the dreswith the supplied Ofa dressing pression stockings is much easier Putting on your open toe com-

above the heel.











How to put them on, open toe